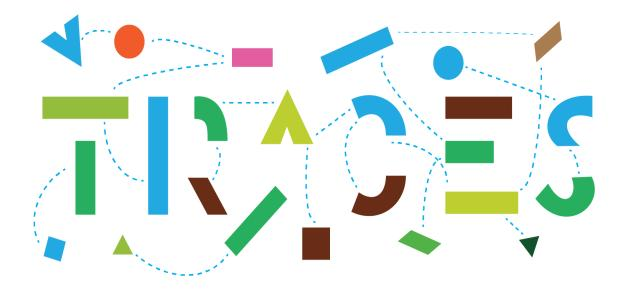


European Commission



TRACES NT - User manual for the

Phytosanitary Certificate for export (PHYTO for export)

July 2021

Welcome to the user manual of the PHYTO for export module of **TRACES NT**. This manual contains all essential information as regards the creation and issuance of phytosanitary certificates in TRACES NT.



Table of Contents

Get started with the PHYTO for export	3
Access to TNT	3
EU Login Account	3
Request a Role and Activity in TNT	5
Role as Operator	7
Role as Authority	
Create a PHYTO for export	
As Operator	
Part I	
Mandatory boxes *:	
Optional boxes:	
As Authority	
Part I	
Part II	
Mandatory boxes *:	
Optional boxes:	
Functionalities	
Copy as new	
Save as Draft	
Sign as In Progress	
Replace	
Cancel certification	
Empty Phyto for export pdf	
More about PHYTO	
Status of the PHYTO:	

Glossary

ADMIN USER	Administrator user
ВСР	Border Control post
ССА	Central Competent Authority
CN	Combined Nomenclature
EU	European Union
LAU	Local authority unit
NPPO	National plant protection organisation
RCA	Regional competent authority
RFC	Responsible for Consignment
TNT	TRACES NT
РНҮТО	Phytosanitary certificate issued in TRACES new technology
WPM	Wood packaging material

Get started with the PHYTO for export

The phytosanitary certificate is the health certificate for plants and plant products used to attest that the consignments meet with the phytosanitary requirements of the importing country.

The phytosanitary certificate for export module is available for EU member states in Traces NT since February 2021, and allows operators and authorities to issue the certificate directly in the application. The export module was included in the already existing PHYTO module used by third countries to certify consignments of plants and plant products imported into the EU.

The certificate is divided in two parts, Part I - Description of consignment, which can be completed by an operator or by the NPPO, and Part II – Certification, which is always completed by the NPPO.

Access to TNT

In order to access TNT, the user needs to create an EU Login Account. This account allows the user to access many services of the European Commission, amongst which TRACES, with one Username and Password.

After the creation of the EU Login Account, the user that accesses TRACES for the first time has to select a Role (Operator or Authority) and an Activity.

EU Login Account If you already have an EU Login Account, please go directly to the <u>next step</u>.

To register, click on the following link: <u>https://webgate.ec.europa.eu/tracesnt/login</u> to access the TRACES-NT welcome page and on the link "Sign up for TRACES":

IMSOC		Documentation FAQ Contact English (English)
TRACES - ADIS EUROPHYT - ISOC > Log In	AASEF	
	Welcome Please log in through the EU Logn by clicking on the button below and follow instructions. Do not have an account?	
	Log In Request a material more than the material of the material of the material of the material of the relevant of the releva	est
	Last update 2021 Report a Problem Lagal Notice Terms of Use Cookies Privacy statement Credits Centact Top Page European Commission - DG Health & Finod Swirty. MISOC - TRACES UNIT 56 11 (2016/2021) 1526 39)- processed by TTRACES 201701 _ PROVMS11	

You now have access to the EU Login registration screen ("create an account").

Help for ex	ternal users	
First name	3	
Last name	9	
E-mail		
Confirm e	-mail	
E-mail lan	guage	
English	(en)	~
	cking this box, you acknowledge th and understood the <u>privacy statem</u>	
	Create an account	

On the top right of the page you can choose your preferred language:

EU Login One account, many EU services		Where is ECAS?	0	Close this message X
				Create an account
	Create an account	t		
	Help for external users			
	First name]		
	Last name]		
	E-mail]		

Complete all form fields and keep in mind that the data you insert in the screen above will be those that appear in TRACES-NT.

In addition, it is important to create the EU Login account in the name of a REAL PERSON, NOT a generic account for your company or authority.

As regards the e-mail address, you are strongly advised to choose your own professional email address which will be used to login to TRACES-NT.

After completing all the fields, click on the "Create an account" button.

Once you have sent the request, an email will be automatically sent to you with a link to set your password. You have to click on that link within 90 min, otherwise it will expire.

If you do not receive the automatic email, you can find help on this page:

https://webgate.ec.europa.eu/cas/contact.html

Request a Role and Activity in TNT *If you already have a Role and Activity in TNT, please go directly to the <u>next step</u>.*

When accessing TNT for the first time, you will be requested to select a Role in the system.

Return to the homepage of TRACES-NT (see link above) and click on the green button "Login into TRACES". You will be redirected to the EU Login access.

opean milasion TRA	ISOC ACES - ADIS - EUROPHYT -	IRASFF			
SOC > Log In					
		Welcome 🚨			
		Please log in through the EU L	login by clicking on the button below and follow instructions.	Do not have an account?	
			Login	Request an access. Your request will be handled by a local administrator or the relevant competent authority.	
		lf you cannot remember your p	oassword, you can Reset your password on EU Login.	How to create an EU Login account?	
		Last update: 2021 Report a			
			European Commission - DG Health & Food Safety.		
			IMSOC - TRACES.NT 5.8.11 (28/06/2021 16:26:39) - processed by TRACESNT001_PRDwls11.		

To log in, insert the email address you chose when creating the EU Login account and click on "Next".

traces	nt requires you to authenticate
Sig	gn in to continue
Use yo	our e-mail address
	Next
	Create an account
	Or
Or use	the eID of your country
2	Select your country
	-

Insert the password you previously chose for the EU Login account and click on Sign in.

Welcome back
(External)
Sign in with a different e-mail address?
Password Lost your password?
Choose your verification method
Password Authenticate to EU Login with only your password.
Sign in

You are now redirected to the TRACES-NT welcome page.

You currently do not have any role allowing you to access the app	ication can	ogin is the place where your personal information are d. If any of the information displayed here is wrong, yo update it there. Your information will be refreshed natically in TRACES the next time you log in.
	Fu	ll Name
Please select the type of organisation you're requesting access for.		Domain 🖙 External
IPORTANT: Do not request access from a new tab - this can result in duplicated acce	oss requests.	ername
Operator		Email
Economic operators such as particular businesses, stores, non-profit organisations	>	▲ My account on EU Login
Organic Control Body		Change your Password at EU Login
Control Bodies listed in Annex III and Annex IV of Commission Regulation (EC) No 1235		Vupdate your Information at EU Login
Authority		
Competent authority such Customs offices, Veterinary authorities, central competent authorities, phytosanitary authorities,		
Appointed Veterinary Offices		
Description		
Other body		
Other bodies such as translators, country administrators, customs systems (at national level)		
Need help to find out which kind of organisation you belong to?		

Role as Operator

If you are working for an operator, you will need to request a role as Operator, with activity "professional operator".

On the homepage, click on "Operator".

You currently do not have any role allowing you to access the app	lication.	stored. If any can update it f		
Please select the type of organisation you're requesting access for. IPORTANT: Do not request access from a new tab - this can result in duplicated accessed accesses accesses from a new tab - this can result in duplicated accesses	ess requests.	Full Name Domain Username	☞ External	
Operator Economic operators such as <i>particular businesses</i> , <i>stores, non-profit organisations</i>	>	Email	My account o	n EU Login
Organic Control Body Control Bodies listed in Annex III and Annex IV of Commission Regulation (EC) No 1235	>			word at EU Login ation at EU Login
Authority Competent authority such Customs offices, Veterinary authorities, central competent authorities, phytosanitary authorities,	>			
Appointed Veterinary Offices	>			
Other body Other bodies such as translators, country administrators, customs systems (at national level)	>			
Need help to find out which kind of organisation you belong to?				

You will have to search for your Operator in TNT and request to be linked to it.

In the search screen, please select your Country, the Section and Activity type of the operator. You may also insert the name of the Operator. Click on Search.

Cour	y France (FR)	✓ Q★	
Sect	EU professional operators other	r than EU registered profe: 🗸	
Activity T	e Professional operators other that	an those referred to in Artic	
Sea	n: Type business name, approval r	number	Q Search

1. If your operator has been already registered in TNT, it will appear in the list. You will have to tick the box "Select" on the right, and click on the green button "Request authorisation":

	Country France	e (FR) 🗸 🦉	
	Section: EU profession	nal operators other than EU registered profee 🗸 🗸	
A	ctivity Type Professional	operators other than those referred to in Artic 🔷	
	Search: verte		Q Search
Name	Address	Activities	~
La main verte	1 Rue de l'orchidée 75014 Paris	 Professional operator (plants, plant products and other objects) (PLANTS) Valid Professional operators other than those referred to in Article 45(1)() IMSOC (EUPO) Valid 	

A pop-up window will appear, and you have to click on "Send authorisation request".

ptionally, you can provid Message	e some additional useful information.
Email	name@domain.com
Phone	* +32 02 123456

All your data will be displayed in your profile, where you can review your request.

Request authorisat	tion	Personal Information
authority or will be notifie	i ou requested are being reviewed. You need to contact your responsible r the administrator inside your organisation in order to be validated. You ed by email as soon as they will be approved. Please note that TRACE esk is not responsible for the validation of your request for access.	J S Domain & External
IMPORTANT	Please select the type of organisation you're requesting access for. T: Do not request access from a new tab - this can result in duplicated access requests.	Usemame n006rubh Email traceshelp@outlook.com
Economi	Operator nic operators such as particular businesses, stores, non-profit organisations Image: Need help to find out which kind of organisation you belong to?	 Change your Password at EU Login Update your Information at EU Login
Your Roles Filter status 📿	1 Requested V 0 Suspended V 0 Valid	Request new role -
> Pr > Pr > Re	nain verte rofessional operator (plants, plant products and other objects) (PLANTS) valid rofessional operators other than those referred to in Article 45(1)(I) IMSOC (EUPO) valid esponsible for the load (RFL) valid 14 Paris	Requested

If you are the first user of the operator, your request will need to be validated by your responsible authority. If you are not the first user, your request will need to be validated by your colleagues with admin rights. (blue icon)



2. If you do not find your operator, you will have to create it. Click on the green button "Create a new operator". Please note this green button only appears after a first search.

	Country Section: Activity Type	France (FR) EU professional operators other than EU regist Professional operators other than those referred		Really didn't find the operator you belong to? In this case only you might consider creating a new one using the button above.
	Search:	operateur		Q Search
Name		Address	Activities	•
			Ø No matching results.	

In the operator screen that appears, please type all the mandatory information required. The mandatory information is marked with a red star *.

In "Chapter", select the option *Plant health*. In "Section", either select the option *Plant (PLANTS)* or the option *EU professional operators other than EU registered professional operators*. Please note that the second option is gradually replacing the Plant (PLANTS) section and therefore should be favoured.

In "Activity", select the option *Professional operator (plant, plant products and other objects)* or the option *professional operators other than those referred to in Article 45 (1)(I) IMSOC,* depending on the previously selected "section". Then click on the Blue button "Create a new operator".

Operator Details		_	Addresses		🕈 Add address
Name	Traces Operator Test	*	0		a *
Country Phone 🗸	France (FR) 123456789	 ✓ Ø ★ 	Regi	on Rhône (FR-69) / Departemental constituency of Rhône / Auvergne- Rhône-Alpes (FR-ARA) / Metropolitan France	*
			с	ity Q 38670 Loire-sur-Rhône	v =
Operator Identifier		+ Add Identifier	E	xt. [A-Z](2)	
			Addre	ss Rue 12	*
	No identifiers		Coordinat	es Latitude ° / Longitude	

Professional operators othe	er than those referred to in 🗸	a I	₩A	
✓ Activity Details			Add remark Type a remark here.	٩
Valid From		+02:00 CEST		
Valid to		+02:00 CEST		
Publication date		+02:00 CEST		
Application date		+02:00 CEST		
✔ Address				
Address	Rue 12 138670 Loire-sur-Rhône	Q - *		

A pop-up window will appear, and you have to click on "Send authorisation request".

Optionally, you can provide Message	some additional useful information.
Message	
Email	ame@domain.com
Phone	▲ +32 02 123456
	Cancel Send authorisation request

All your data will be displayed in your profile, where you can review your request.

Request authorisation	Personal Information
i The roles you requested are being reviewed. You need to contact your responsible authority or the administrator inside your organisation in order to be validated. You will be notified by email as soon as they will be approved. Please note that TRACES Helpdesk is not responsible for the validation of your request for access.	EU Login is the place where your personal information are stored. If any of the information displayed here is wrong, you can update it there. Your information will be refreshed automatically in TRACES the next time you log in. Full Name Domain 🗣 External
Please select the type of organisation you're requesting access for. IMPORTANT: Do not request access from a new tab - this can result in duplicated access requests.	Usemame Email
Operator Such as particular businesses, stores, non-profit organisations	Change your Password at EU Login
Need help to find out which kind of organisation you belong to?	Opdate your miormation at EO Login
four Roles	
Filter status 🗸 1 Requested 🗸 0 Suspended 🗸 0 Valid	Request new role -

Your request will need to be validated by your responsible authority.

Note: to issue Part I of the Phytosanitary certificate, your activity as professional operator must be validated by your responsible Authority.

Your responsible authority will be automatically assigned by the system, based on geographical data, after you create the operator:

Name Country Phone ❤ Operator Identifi	Traces operator test France (FR) Ll23456789	· · ·	Region	Saône-et-Loire [FR-71] / Bourgo	one-Franche-Comté [FR-BEC]/	Ê
Phone 🗸		✓ Q		Saône-et-Loire [FR-71] / Bourgo	gne-Franche-Comté [FR-REC]/	
_	L 123456789	☆ + ∗	Region	Saône-et-Loire [FR-71] / Bourgo	one-Franche-Comté [FR-REC]/	
Operator Identifi				Metropolitan France		
Operator Identifi			City	Q 71150 Paris-l'Hôpital		× *
Operator Identifi			Ext.	[A-Z]{2}		
	ers	+ Add Identifier	Address	Rue 12		*
	No identifiers					
			Coordinates	Latitude	I Longitude	0
		\$	Users			
						_
Plant health	EUPO EU professional operator	s other than EU registered pro	fessional operators			
Identifier 12	23-ABC	*	- / / -	+ Add Activity Remarks		
♥Professiona	I operators other than those referre	ed to in Article 45(1)(I) IMSOC	ew]		N/A	
				Add remark	Type a remark here	
> Activity E	Jetails					
✓ Address						
	Address Rue 12 T1150 Paris-I'i	Hôpital	× •			
✓ Respons	sible Authorities					
Name	générale de l'alimentation	Address 251 rue de Vaugirard	CCA FR00			
Direction	generale de l'alimentation	75732 Paris Cedex 15				
For the V	alidation proces	duna plassa sa	ngult our TN	T validation of	vido follouring	thial
For the v	alidation procee	dure, please co	nsult our TN	i i vandation gi	lide following	; unis i
https://v	webgate.ec.euro	pa.eu/cfcas3/t	<u>racesnt-</u>			
webhelp	/Content/D_Use	er%20Manager	<u>nent/respon</u>	nd-to-a-request	t-for-access.ht	t <u>m</u>
	EU professional operator	rs other than EU registered pro	fessional operators			
Plant health						
Plant health		*	- 2 2 -	+ Add Activity Remarks		
	123-ABC]			N/A	
Identifier 1	123-ABC al operators other than those referm				N/A	

Role as Authority

If you are working for an Authority, click on "Authority".

You currently do not have any role allowing you to access the app	lication.	stored. If any can update it	e place where your per of the information displa here. Your information in TRACES the next tir	iyed here is wrong, you will be refreshed
		Full Name		
Please select the type of organisation you're requesting access for. MPORTANT: Do not request access from a new tab - this can result in duplicated acce		Domain	🗭 External	
		Username Email		
Operator	N	Email		
Economic operators such as particular businesses, stores, non-profit organisations		1	My account on	EU Login
Organic Control Body		🔒 Cha	nge your Passwo	ord at EU Login
Control Bodies listed in Annex III and Annex IV of Commission Regulation (EC) No 1235		∠ Und	ate your Informat	ion at FLLL onin
Authority		,		
Competent authority such Customs offices, Veterinary authorities, central competent authorities, phytosanitary authorities,	>			
Appointed Veterinary Offices	>			
Description				
Other body	N			
Other bodies such as translators, country administrators, customs systems (at national level)				
Weed help to find out which kind of organisation you belong to?				

You will have to search for your Authority in TNT and request to be linked to it.

In the search screen, please select your Country, the Role and Competence of the Authority. You may also insert the name of the Authority. Click on Search.

elect an autho	ority			C Request authorisation
	Country		France (FR)	
	Role	CCA-	Central Competent Authority	
	Competence	Plant I	health v	
	Authority Name		Q Search	
				Select
lame , ⊉	Full Address	Role	Competence	Code all
irection générale de alimentation	251 rue de Vaugirard 75732 Paris Cedex 15	CCA	CHED-A nw CHED-D nw CHED-P nw CHED-PP nw COI nw COI Extract nw CPhylo F EUROPHYT IN nw EU IMPORT F INTRA nw AJL nw PHYTO nw	FR00000 Select

Note: to issue and validate a Phytosanitary certificate for export, you need a role as an EU Central Competent Authority (CCA) Regional Competent Authority (RCA) or Local Authority Unit (LAU).

After finding your Authority, tick the box "Select" on the right, and click on the green "Request authorisation" button:

Select an authority			Request authorisation
	Country	France (FR)	
	Role	CCA - Central Competent Authority	
c	Competence	Plant health 🗸	
Aut	thority Name	Q Search	
Name <u></u> I [≜] Fi	ull Address	Role Competence	Select Code all
l'alimentation Va 75 Ci	51 rue de augirard 5732 Paris edex 15 I France	CCA CHED-A INV CHED-D INV CHED-P INV CHED-PP INV COI INV COI Extract INV ePhylo IC EUROPHYT IN INV EU IMPORT IC INTRA INV AUL INV PHYTO INV	FR0000 💌 Select
	_		

A pop-up window will appear, and you have to click on "Send authorisation request".

Confirm authorisa	tion request for FR00000	×
Optionally, you can provid Message	le some additional useful information.	
Email	name@domain.com	
Phone	+32 02 123456	
_	Cancel Send authorisation reque	st

All your data will be displayed in your profile, where you can review your request.

Request authorisation	Personal Information
i The roles you requested are being reviewed. You need to contact your responsible authority or the administrator inside your organisation in order to be validated. You will be notified by email as soon as they will be approved. Please note that TRACES Helpdesk is not responsible for the validation of your request for access.	EU Login is the place where your personal information are stored. If any of the information displayed here is wrong, you can update it there. Your information will be refreshed automatically in TRACES the next time you log in. Full Name Domain I External Username
Please select the type of organisation you're requesting access for. IMPORTANT: Do not request access from a new tab - this can result in duplicated access requests.	Email My account on EU Login
Organic Control Body Control Bodies listed in Annex III and Annex IV of Commission Regulation (EC) No 1235	Change your Password at EU Login
Competent authority such Customs offices, Veterinary authorities, central competent authorities, phytosanitary authorities,	Update your Information at EU Login
Other body Other bodies such as translators, country administrators, customs systems (at national level)	
Need help to find out which kind of organisation you belong to?	
Your Roles	
Filter status Filter status F	Request new role - Requested

Note: <u>if you are the first user of the Authority, you must send an email to sante-traces@ec.europa.eu</u>. The TRACES team will validate your role request and will give you admin rights, so that you will be able to validate the future requests of your colleagues.

If you are not the first user of the Authority, your colleagues with admin rights will validate your request.

Create a PHYTO for export

As Operator

Part I

To create a PHYTO for export in TNT, from the Menu Documents, click on PHYTO:

IMSOC			-
European Commission TRACES · A IMSOC > TRACES > Health Documents > Physical Actions > Phy	DIS · EUROPHYT · iRASFF to > Search		
🖹 Documents 🗸 🖑 Interceptions 🗸 🗘	ADIS 🗸 🔚 Actors 🖌 🥥 Geographics 🖌 🍔 Reference data 🗸 📳	Infrastructure 👻 Analytics 👻 🖉 Publications	- 😡 Help -
DG SANTE EU Import Oficial certificate for:	Search for Phytosanitary Certificates		📑 Empty Phyto 🛩
- Animals and Animal Products to EU - Food and Feed of non-Animal Origin to EU	Phyto IPPC ePhyto		
PHYTO Phytosanitary certificate for export or re- exportation & IPPC ePHYTO	Search: Type the reference number, Trace	reference number	Q Search Advanced search >
Common Health Entry Document for Plants and Plant Products. Feed and food of			
non-animal origin, Products of animal origin and Live Animals.	TRACES Reference Exporter	Consignee Commodities	Last update on 🕌 Status
DG AGRI		Start searching with Search button.	
COI Certificate of Inspection for import of products from Organic production into the European Union			
DG ENV	Last update: 2021 Report a Prob	em Legal Notice Terms of Use Cookies Privacy s	statement Credits Contact Top Page
FLEGT Licences for Forest Law Enforcement,		European Commission - DG Health & Food Safety	
Governance and Trade WSR Waste Shipment Regulation Documents		IMSOC - TRACES.NT 5.8.12 (01/08/2021 10:43.46 processed by TRACESNT001_PRDwIs57	
DG MARE Catch Certificate Certificate of inspection for import of non lilegal, unreported or unregulated fish catches into the European Community			

Click on "+ Create" and select "+ new certificate":

Phyto	h : Type the refere	ence number, Traces referen	nce number	Q Search	+ New certifica	
Searc	h: Type the refere	ence number, Traces referer	nce number	Q Search	Advanced search	
Reference	Exporter	Consignee	Commodities	Last update on L_{x}^{z}	Status	
Reference	Exporter	Consignee	Commodities Start searching with Search bu		Status	

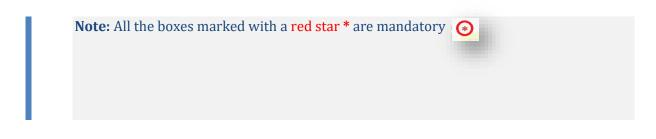
In the pop-up window, select the commodity/ies. You can either type the name of the product in the search bar, or the botanical name, or simply expand the CN code/s and select the product ticking the small box on the right. Once the selection is completed, click on "Done".

ease provide	e nomenclarure	code, section, s	pecies			Q Search	💼 Unsele	ct all
	Species:	Please prov	vide taxonomy, spe	cies	Q			
06 LIVE TR	REES AND OTHER	PLANTS; BULBS	, ROOTS AND THE LI	KE; CUT FL	OWERS AND ORNAM	IENTAL FOLIAGE		
07 EDIBLE	VEGETABLES AN	D CERTAIN ROO	TS AND TUBERS					
+ 0701	Potatoes, fresh o	r chilled						
+ 0702	oo oo Tomatoes,	fresh or chilled						
+ 0703	Onions, shallots	garlic, leeks and	other alliaceous vege	tables, fres	n or chilled			
+ 0704	Cabbages, cauli	flowers, kohlrabi, I	kale and similar edibl	e brassicas	, fresh or chilled			
+ 0705	Lettuce (Lactuca	sativa) and chicor	y (Cichorium spp.), fre	esh or chille	d			
+ 0706	Carrots, turnips,	salad beetroot, sa	alsify, celeriac, radishe	es and simil	ar edible roots, fresh	or chilled		
+ 0707	Cucumbers and	gherkins, fresh or	chilled					
+ 0708	Leguminous veg	etables, shelled o	or unshelled, fresh or (chilled				
+ 0709	Other vegetables	, fresh or chilled						
			l (for example, by sulp mmediate consumpti		gas, in brine, in sulpl	nur water or in othe	er preservative	
+ 0712	Dried vegetables	, whole, cut, slice	d, broken or in powde	r, but not fur	her prepared			
1	Deiedlesseeine		lla d la dhean an an de al		114			_

You will then be redirected to the certificate screen:

New Phytosanitary Certificate			
PART I PART II DESCRIPTION OF CONSIGNMENT CERTIFICATION		Current status: UNSAVED	Next. Certificate must be submitted for certification
1. Name and Address of Exporter	*	2.a IMSOC Reference	
Name	lữ Edit ★ -	No Refe	erence.
Country ISO Code	Q Advanced	2.b Local Reference Number	*
		R	
3. Declared Name and Address of Consignee	*	I don't have a reference, generate one.	
Name	la Edit ★ -	4. Plant Protection Organisation of	
Country ISO Code	Q Advanced	Name	
***	🛅 Clear	Code	
Region of destination	Ø	Country	
Search and assign regions	٩	4. to Plant Protection Organisation of	*
6. Declared Means of Conveyance		Name	Q Select Receiving Authority
		Code	
Close			Save as Draft Submit for Certification

How to fill in the document?



Mandatory boxes *:

Box 1 - Name and address of the exporter:

Part I ESCRIPTION OF CONSIGNM	Part II MENT Certification	
Name and Address o	f Exporter	*
Name		🕼 Edit 🖌 🛨
Country	ISO Code	Q Advanced
	***	🛍 Clear

To fill in this Box, you have the option to either:

- Start typing the name or address of the consignor/exporter and select a company from the drop-down list that pops out;
- Select a company from the "Favourite operators" list by clicking on the grey star;
- Run an "advanced search" using the corresponding filters to narrow the search.

Name		l dit ★ -
Country	ISO Code	Q Advanced
		🛗 Clear

Country: France (FR)		Type business i	Type business name, approval number Q Search			
Name	Address	Section	Activity Type	Status	Activity Identifier	
		s	tart searching with Searc	ch button.		

С	ountry: 🛄 F	France (FR)	verte			Q Search	
ç	Section EL	JPO EU professional op	perators 🗸 🗸	Activity Type	ofessional (operators othe	er than thc 🗸
Activity Id	entifier			Address	ase provide	e address, pos	stal code, city
Name	Address	Section	Activity	Туре	Status	Activity Identifier	
Z La main verte	1 Rue de l'orchidée 75014 Paris	EU professional operato than EU registered profe operators <i>EUPO</i>		ional operators other than ferred to in Article 45(1)(I		plant01	C Select

Once you find the operator, click on "Select", and the "**Name**", "**Country**" and "**ISO Code**" of the company are automatically filled inside the box.

Name 🕐	La main verte		Valid	ll ∉ ₹
Country	France	ISO Code	FR	Q Advanced
	***			置 Clear

If the operator is not registered in the system, you have the option of creating a new operator. To do so, click on "**Advanced search**". Search for the operator you need, and if you do not find it, the green option "+create new operator" becomes available.

С	ountry: 🛄 Franc	ce (FR)	ggjh		Q Search	E
Name	Address	Section	Activity Type	Status	Activity Identifier	
			Ø No matching res	ults.		
						-

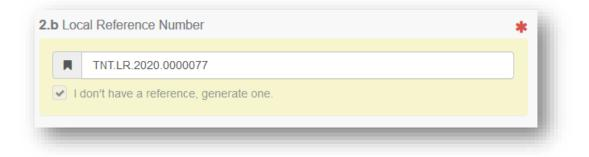
It is also possible to click on "**Edit**" and modify the content of the Box or to clear it completely and select another consignor/exporter by clicking on the "**Clear**" button.

	La main verte		Valid	🕼 Edit 🛛 🖈 👻
-	France	ISO Code	FR	Q Advanced
	***			🛅 Clear



2.b Local Reference Number	*	
I don't have a reference, generate one.		

This is a free text box. You can type a reference number assigned to the certificate by your company, or at national level, if any. If you do not have any, tick the box "I don't have a reference, generate one". This option will generate automatically a unique Local reference number for the certificate you are creating.



Box 3 - Declared name and address of the consignee:

Country	ISO Code	Q Advanced
	***	🗂 Clear

To complete this box, follow the procedure described for Box 1.

Box 4 – Plant protection organisation of:

Name	Direction générale de l'alimentation	
Code	FR00000	
Country	France	

This is the NPPO that will take the decision on the consignment and will validate/reject the phytosanitary certificate you are creating.

It is automatically completed on the basis of the Country of the operator selected in Box 1.

Box 4 - To plant protection organisation of:

4. to Plant Protection Organisation of	*
Name	Q Select Receiving Authority
Code	
Country	
	â Clear

This is the NPPO of the Country where the consignment is going to be exported.

To complete the box, click on "Select receiving authority" and from the advanced search, select the Country and the role (CCA). Click on Select and the Box will be completed with the details of the NPPO.

	Search:	Please provide nam	ne, address, city			Q Se	Advanced search -
	Country	Morocco (N	1A) 🗸	0			
	Role	CCA - Central Con	npetent Authority	~		Code	
ime ‡ <u>*</u>			Address	Role	Code	UN/LOCOD	E Competence
oduits A	limentaires	curité Sanitaire des (ONSSA), Division égétaux (DPV)	Avenue hadj Ahmed Cherkaoui - Agdal- Rabat Rabat Morocco		MA00000		Plant health CHED-PP nw ePhyto r- EUROPHYT IN nw PHYTO nw
							Close

Nar		Office National de Sécurité Sanitaire des produits Alimentaires (ONSSA), Division de a protection des végétaux (DPV)	Q Select Receiving Authority	
Co	de	00000AW		
Coun	try	Morocco		
			💼 Clear	

Box 6 – Declared means of conveyance:

6. Declared Means of Conve	yance	*
	Add Means of Transport -	
	No Means of Transport.	

To complete this box, click on "Add means of transport" and select the type of transport.

	Add Means of Transport +	
	Rallway Road vehicle	
7. Declared Point of Entry	🚊 Vessel	*
Declared Means of Conve	yance	<u>c.v.</u> *
Declared Means of Conve		<u> </u>
Declared Means of Conve	yance Add Means of Transport -	<u> </u>
		+ Identification
	Add Means of Transport -	+ Identification * Remove

As an option, additional information about the transportation can be filled by clicking the "+Identification" option. Please note more "means of transport" can be added by repeating this process.

Box 7 - Declared point of entry:

7.		ed Point of Entry der Control Post			*
	UN/	LOCODE			lder
			-	ISO Code	
Pe	rson F	Afghanistan (AF) Albania (AL) Algeria (DZ) American Samoa (AS) Andorra (AD)			2
	Nan Count	Angola (ÀO) Anguilla (AI) Antarctica (AQ) Antigua And Barbuda (AG) Arigentina (AR) Armenia (AM)		Image: Clear	Link
Do	cume	Aruba (AW) Austraia (AU) Austria (AT) Azerbaijan (AZ) Bahamas (BS) Bahrain (BH) Bangladesh (BD)			2
Clo	se		•		

To complete this Box, choose the option country.

Note: the Border Control Post option is not valid for PHYTO for export documents

Box 8 - Description of the commodity:

Description of the comm	odity					
Distinguishing marks: nu	mber and descrip	tion of packages; name of p	roduce; botanical name	of plants		*
		+ Add	I new commodity	fy commodities		
	LES AND CERTA	N ROOTS AND TUBERS			Remove	e X Clear + Add row -
Default weight unit:	· ·	Default quantity unit:		Default package type:	~	
						* Show optional columns
#1 Commodity *	EPPO Code *	Net weight \star	Number of packages *	Country of Origin *	Establishment of Origin *	-
0702 00 00		Q Unit -	Unit -	~	Q Select *-	

Fill in the mandatory information (EPPO code, Net weight, Number of packages, Country of origin and Establishment of origin):

Description of the comr	modity					
8. Distinguishing marks: n	umber and description o	f packages; name of pro	oduce; botanical name	of plants		*
		+ Add	new commodity 🖍 Modi	fy commodities		
	BLES AND CERTAIN RO	OTS AND TUBERS			â Remove	X Clear + Add row -
Default weight unit:	•	Default volume unit:	~	Default quantity unit:	Defa	ult package type:
(#1) Commodity * 0702 00 00	EPPO Code *	Net weight * 123 kg •	Number of packages * 10 Box -	Country of Origin *	Establishment of Origin * La main verte 75014 Paris Professional operator (plants, plant products and other objects) Plant01	- × 8

Note: in the Net weight and Package count boxes, do not forget to specify the unit!

You have now completed all the mandatory boxes, and **you can submit the phytosanitary certificate** to the NPPO indicated in Box 4.

If you are not ready yet to submit the certificate to the authority, you can **save it as draft**. The certificate will be saved in the system and you will be able to access it in the future to complete it.

PART I PART II ESCRIPTION OF CONSIGNMENT CERTIFICATION	Current state	
Name and Address of Exporter	* 2.a IMSOC Reference	
Name ⑦ La main verte	alid 🕼 Edit ★ 🗸	No Reference.
Country ISO Code F	R Q. Advanced 1 Clear 2.b Local Reference Nur	nber 🔸
	TNT.LR.2021.000	10172
Declared Name and Address of Consignee	L don't have a reference	ce, generate one.
Name ⑦ COOPERATIVEjW85 Co	www I I Edit ★ - 4. Plant Protection Organ	nisation of
Country Morocco ISO Code M	A Q. Advanced Name D	Direction générale de l'alimentation
***	Clear Code F	R00000
gion of destination	Country [France
Search and assign regions	A to Plant Protection Orr	

The draft will be visible to you, but not to the Authority.

If you are ready to submit the certificate, at the bottom right of the page, click on "Submit for certification":

PART I PART II ESCRIPTION OF CONSIGNMENT CERTIFICATION	Current UNSA		Next: Certificate must be submitted for certification
Name and Address of Exporter	* 2.a IMSOC Reference	e	
Name ③ La main verte Val	C'Edit ★ 🗸	No Refere	nce.
Country ISO Code FR	Q Advanced Clear	Number	*
	TNT.LR.2021.	0000172	
. Declared Name and Address of Consignee	I don't have a refe	rence, generate one.	
Name ② COOPERATIVEjW85 Co	Bedit ★ •	ganisation of	
Country Morocco ISO Code MA	Q Advanced Name	Direction générale de l'a	limentation
	童 Clear Code	FR00000	
Region of destination	Country	France	
Search and assign regions	Q 4 to Plant Protection	Organisation of	
Close			Save as Draft

PHYTO.FR.2021.0000096		
PART I PART II DESCRIPTION OF CONSIGNMENT CERTIFICATION	Current status: Next NEW Certification must be signed.	
1. Name and Address of Exporter	* 2.a IMSOC Reference	
Name 🕲 La main verte Valid 🕼 Edit	★- PHYTO.FR.2021.0000096	
Country France ISO Code FR Q Advance	2.b Local Reference Number	_
*** 🛱 Clea	ar	_
	TNT.LR.2021.0000172	
3. Declared Name and Address of Consignee	I don't have a reference, generate one.	
Name The COOPERATIVEJW85 Co	★ ▲ Plant Protection Organisation of	
Country Morocco ISO Code MA Q Advance	Name Direction générale de l'alimentation	
*** 🛅 Clea	Code FR00000	
Region of destination	Country II France	
Search and assign regions	Q 4. to Plant Protection Organisation of	*
6. Declared Means of Conveyance	 Name Office National de Sécurité Q Select Receiving Authoritative des produits Alimentaires (ONSSA), Division de 	ority
Add Means of Transport -	la protection des végétaux (DPV)	
1. ≭Airplane + Identific	Code MA00000	
	Country Morocco	
Close Success: PHYTO PHYTO.FR.2021.0000096 consignment 2	···· More 🔺 🕒 Preview PDF 🔺 🧧 Submit for Cer	tification

You will receive a green message of confirmation. The certificate will now have a unique IMSOC reference number automatically assigned by TRACES and it will be in status "New". It will be visible to the Authority that will be in charge of certifying it.

You have successfully completed PART I of the PHYTO for export!

Note: if some of the boxes have been completed incorrectly, an "Error" message will appear at the bottom of the page. If you click on the expand sign you will be able to read the message in detail. When you click on each of the messages, you will be redirected to the relevant box and field(s) that require modification.

PHYTO.FR.2021.0000096	Current status: Next
DESCRIPTION OF CONSIGNMENT CERTIFICATION	NEW Certification must be signed.
Name Name	
Country ISO Code	Q. Advanced
. Declared Name and Address of Consignee	TNTLR 2021.0000172 I don't have a reference, generate one.
Name & COOPERATIVEJW85 Co	Z Edit Avanced Advanced Code
1. Name and Address of Exporter Error	Must not be empty.
lose	"More 🔺 🗋 Preview PDF 🔺 🖬 Submit for Certification

Note: Box Identification of the applicant will be automatically completed by the system after the submission of the certificate:

dentification of Applicant	
Full name	Traces Help
Body Description	La main verte
Declaration date/time	June 30, 2021 15:25:55 +02:00 CEST.

Optional boxes:

Box Person responsible for the consignment:

Name	Please provide name, address,	city Q	ll ∉ ▼
Country	No country : 🗸 🥥	ISO Code	Q Advanced
Activity Type		Activity ID	🛍 Clear
Address			

If you have this information, you can complete this box with the operator in charge of the goods at the border. To complete the box, follow the procedure described for Box 1.

Note: RFC operators are EU operators with a valid activity verified by their responsible authority

Box Documents:

ocuments		ک
	Add Accompanying Document -	
	No Accompanying Documents	

If any, you can insert here the details of any accompanying documents. Click on "Add Accompanying Document" and select the type of document to add from the drop down list. Insert the "**Number**" and "**Country**", and then click on "**〈 Apply**".

Documents		Ø
	Add Accompanying Document -	
	🖉 Attachment:	
	Contract	
	Commercial invoice	
	🖉 Cargo Manifest	
	Inspection certificate	
	Phytosanitary certificate	
	🖉 Import permit	
Description of the common the	🖉 Origin certificate	
	🖉 Railway bill	
Distinguishing market pup	Ø Other	upper participation of produces: betanical p
 Distinguishing marks: nun 	Bill of lading	es; name of produce; botanical n
	-	

	Add Accompanying Document -	
Type *	Commercial invoice	✓ Apply
	& Attachment:	Remove
Number *	12345	
Date	// 🗎 +02:00 CEST	
Country *	Morocco (MA)	
Place of issue		
File	Drop file here or Select file(s)	
	Maximum file size: 10 MB.	

You also have the option to attach a file with a maximum size of 10MB.

File	Drop file here or	Select file(s)
	Maximum file size: 10 MB	

Note: It is possible to add several accompanying documents and to order them by dragging and dropping the items with the double sense arrows on the left. Please note only the reference of the document in the first position will be printed in the final PDF.

User manual PHYTO for export

		Add Accompanying Document -	
	Туре	Commercial invoice	C≇ Edit
		@ Attachment:	
	Number	12345	
1	Date		
	Country	Могоссо	
	Place of issue		
	Filename	No file attached	
	Туре	E Contract	C Edit
		Ø Attachment:	
	Number	12345	
Ţ	Date		
	Country	Morocco	
	Place of issue		
	Filename	No file attached	

Box Container No/ Seal No:

Official seal

If you have this information, type the container and/or seal number in the free text field.

If there is an official seal, tick the option "Official seal".

As Authority

Part I

To complete Part I, please follow the steps as described in the **<u>Operators' section</u>**.

To find the Parts I submitted by the exporter, please go to "**My pending certificates**" in your Dashboards' options.



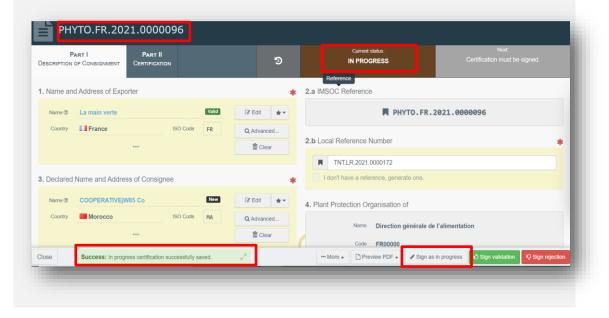
Select the "Phytosanitary" tab to display the pending PHYTOs of your organization. They appear in a reverse chronological order from the oldest to the newest certificates.

CHED 8 Phytosanitary 30+	COI 2	EU Import 🔘	Interception Noti	fication 30+			
TRACES Reference	Action	Declared Poi	int of Entry	Economic op	erators	Commodities	Last update on
PHYTO.FR.2020.0001068 TNT.LR.2020.0000337 In progress	Sign certification				COOPERATIVEAE46 SRL France COOPERATIVEji14 Co Costa Rica	0808 10 10 1MABG Malus	30/09/2020 15:10
 PHYTO.FR.2020.0001079 TNT.LR.2020.0000335 In progress 	Sign certification				COOPERATIVEAE46 SRL France COOPERATIVEji14 Co Costa Rica	0808 10 10 1MABG Malus	30/09/2020 15:17

Note: as authority, at the bottom of the page you will not have the button "Save as draft" and "Submit for decision". This step is not required for you.

You can "Sign as in progress" or go directly to the Validation/Rejection step.

Sign as in progress will save the certificate in the system and you will be able to access it in the future to complete it. The certificate will be in status "In progress", so that it will be automatically assigned by the system the IMSOC reference and will not be editable anymore by the operator.



Part II

Mandatory boxes *:

Once Part I is completed, go to Part II – Certification:

PART I SCRIPTION OF CONSIGNMENT	Part II Certification	୭	Current status: IN PROGRESS	Next Certification must be signed.
. This is to certify that the p	lants, plant products or other re	gulated articles described herein		*
 are considered to be free 		d by the importing contracting party, an	d those for regulated non-quarantine pests.	
. Additional declaration				*
Special requirements: 🗸				

Read Box 10 and then go to Box 11 - Additional declaration.

Complete the free text box with the appropriate information.

After the completion of the Additional declaration Box, you can either Validate or Reject the certificate clicking on the buttons at the bottom of the page.

spection date:	Full name:		Signature	
//	Email:			
Date of signature	Name			
	Code			
	Country			
				All fields with a * are required.
Success: In progress certi	fication successfully saved.	More -	Preview PDF . / Sign as in progress	Sign validation Sign rejection

If you validate the certificate, it will be in status Valid and it will be visible to the receiving authorities mentioned in Part I.

PART I PART II SCRIPTION OF CONSIGNMENT CERTIFICATION	9	Current status: Next VALID Final state
Name and Address of Exporter		2.a IMSOC Reference
Name 🕲 La main verte Valid		PHYTO.FR.2021.0000072
Country III France ISO Code FR		2.b Local Reference Number
Declared Name and Address of Consignee		TNT.LR.2021.0000118 I don't have a reference, generate one.
Name (b) 5.3.0 test Valid Country Morocco ISO Code MA		4. Plant Protection Organisation of
***		Name Direction générale de l'alimentation
rgion of destination		Country II France

There is an icon next to the PHYTO number. By clicking on it, the tracking information with the IPPC Hub will be displayed.

nyto				
To Status	Tracking	Sent on	Last update on	
Issued	EUMAU210707165436048988 Pending delivery	7/07/2021 16:54:36	7/07/2021 16:54:36	
				X Close

The status depends on the issuing EU country. It is either issued, withdrawn of replaced.

The tracking system (available for 6.0.0) will allow the user to know if the ePhyto has been delivered to the HUB or not. The user does not need to print and sign the PDF if the ePhyto has been correctly issued, as the XML will be signed and submitted to the third country. The e-seal will be sent to the Hub so that the third country inspectors can verify the authenticity of the document. For more information about the e-seal, please copy paste the link below: https://ec.europa.eu/food/animals/traces_en#electronic-certification.

The XML issued can be downloaded by clicking the icon on the right.

The box "Authorised Officer" in Part II will be automatically completed after Validation/Rejection with the details of the Authority who is signing the certificate:

Date of signature	Full name:	CCA. FR TWO	Signature
Wednesday 7 July 2021	Email:	CCA02.FR@ec-traces.eu	O Contificante for aligned
at 16:54:21 +02:00 CEST.	Name	Direction générale de l'alimentation	⊘ Certificate finalised
	CCA	FR00000	
	Country	France	

You have successfully completed PART II of the PHYTO!

Optional boxes:

Box Disinfestation and/or disinfection treatment:

ommodity / EPPO code *	12. Treatment type *	13. Chemical (active ingredient)	14. Duration and temperature 15. Concentration 16. Date	+ Add treatment 17. Additional information

Click on "+ Add treatment" and insert in this box the details of the treatment, if any. Commodity/EPPO code and treatment type are mandatory information.

nmodity / EPPO code *	12. Treatment type *	13. Chemical (active ingredient)		14. Duration and temperature	15. Concentration 16	Date	17. Additional information
0702 00 00 -	Nematicide	~	٩	Hours	Unit -	i	
YPES Solanum lycopersicum	~			Unit 🗸		• O	

Box Reason for refusal:

If the certificate is to be rejected, you need to provide here the information on the rejection.

Click on the reason to expand the field and see the options:

ason for refusal	G
Documentary	
Prohibited species	
 Other reasons: presence of harmful organism 	Commodities
Invasive species	
Invasive species	
Identity	
Laboratory	
Other	

Box Financial liability:

ancial liability	C
No financial liability with respect to this certificate shall attach to Direction générale de l'alimentation or to any of its officers or representatives.	

Tick this box if relevant.

Functionalities

Copy as new: this functionality allows the user to initialise a new PHYTO from an existing one. All the information in PART I of the PHYTO that is being copied will be kept in the new Document. The only information that will need to be inserted are the "Declared means of conveyance" and the "Local reference number". All the information can be modified. This functionality allows to save time when creating a new document if the majority of the information are the same in both the PHYTOs. Both operators and Authorities can use this functionality.

Save as Draft: the operator clicks on "Save as draft" and the progress the user made in the completion of the document is saved. The user can exit the page, start a new document etc. He/she will be able to come back to the PHYTO started earlier and continue working on it or modify it. (the IMSOC reference is as follows: DRAFT.PHYTO.2019.0000000)

Sign as In Progress: the authority accesses the PHYTO and clicks on "Sign as in progress". All the progress made is saved. The operator can still access the PHYTO but <u>can no longer modify</u> <u>PART I</u>. When the PHYTO is "in progress", the information in the document is saved and can be modified by the authority at any time until the PHYTO is in a "final status" (validated, rejected).

Replace: this functionality allows the authority to replace a validated PHYTO with a new one. (inside the PHYTO \rightarrow button "More" \rightarrow "Replace"). A new PHYTO will be generated in the system and all the information contained in PART I of the replaced PHYTO will be kept in the new one, whereas PART II needs to be completed from scratch. All the information in PART I can be modified. The two documents will be linked, but the replacement PHYTO is the one with legal value.

Cancel certification: the authority inside the PHYTO can cancel a "Validated" PHYTO. (Inside the PHYTO \rightarrow "Cancel certification"). The cancelled PHYTO will not be replaced by a new one.

Search	n for Phytos	anitary Certificates			🕒 Empty Phyto 🗸	Clone as CHED + Create -
Phyto	IPPC ePhyto				For export For re-export	
	Search:	Type the reference number, Trac	es reference number			anced search >
TRACES	S Reference	Exporter	Consignee	Commodities	Last update on J_{Λ}^{z}	Status
			Start searc	ching with Search button.		

Empty Phyto for export pdf

By selecting the empty Phyto option you will be able to print the template, e.g. in case you need to fill the paper Phyto too.

More about PHYTO

Status of the PHYTO:

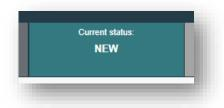
• *Unsaved*: the operator has just initialised the PHYTO and has not saved/submitted it yet. At this stage, if the user exits the page, all the progresses will be lost. The authority cannot see the PHYTO yet.



• Draft: the operator has clicked on the button "Save as draft".



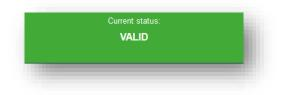
 New: the operator has completed PART I and the PHYTO has been submitted for decision to the Authority (button "Submit for Decision"). The Authority receives a notification, and is able to see and access the PHYTO in status "New". The Authority can modify PART I. The Operator can still access the PHYTO and modify PART I until the document is in status "In progress".



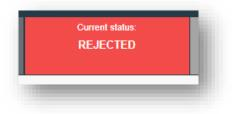
• *In progress*: the authority has clicked on the button "Sign as in progress". The PHYTO is now locked for editing for the operator. Only the authority can edit it.



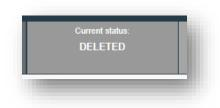
• *Valid*: The authority has signed for validation the PHYTO. The document cannot be modified anymore.



• *Rejected*: Some of the checks performed on the consignment are not satisfactory and the Authority has signed the rejection. The document cannot be modified anymore.



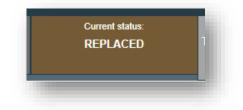
• **Deleted:** the document has been deleted. The Operator can "Delete" a PHYTO that is in status "Draft" or "New". The Authority can "Delete" a PHYTO in status "Draft", "New" or "In progress".



• *Cancelled*: the PHYTO in the final status "Validated" has been cancelled by the Authority who finalised it.



• *Replaced*: the "Validated" PHYTO has been replaced by a new one, which is the document that has legal value, by the Authority who finalised it.



User manual PHYTO for export